

86CNQ200

RoHS


86CNQ200 SCHOTTKY RECTIFIER

Applications

- Switching power supply
- Converters
- Free-Wheeling diodes
- Reverse battery protection

Features

- 175°C T_J operation
- Center tap module
- Very Low forward voltage drop
- High purity, high temperature epoxy encapsulation for enhanced mechanical strength and moisture resistance
- High frequency operation
- Guard ring for enhanced ruggedness and long term reliability
- Low profile, high current package
- This is a Pb Free Device
- All SMC parts are traceable to the wafer lot
- Additional electrical and life testing can be performed upon request



Maximum Ratings(limiting values, at 25 °C unless otherwise specified)

Characteristics	Symbol	Condition	Max.	Units
Peak Repetitive Reverse Voltage Working Peak Reverse Voltage DC Blocking Voltage	V _{RRM} V _{RWM} V _R	-	200	V
Average Rectified Forward Current	I _{F (AV)}	50% duty cycle @T _c =130°C, rectangular wave form	40(Per Leg) 80(Per Device)	A
Peak One Cycle Non-Repetitive Surge Current(Per leg)	I _{FSM}	8.3 ms, half Sine pulse	800	А

• China - Germany - Korea - Singapore - United States •

http://www.smc-diodes.com - sales@ smc-diodes.com -



86CNQ200

RoHS 🗭

Electrical Characteristics:

Characteristics	Symbol	Condition	Тур.	Max.	Units
Forward Voltage Drop (Per leg) *	V _{F1}	@ 40A, Pulse, T」 = 25 °C @ 80A, Pulse, T」 = 25 °C	0.84 0.92	0.99 1.14	V
	V _{F2}	@ 40A, Pulse, T」 = 125 °C @ 80A, Pulse, T」 = 125 °C	0.73 0.81	0.77 0.85	V
Reverse Current (Per leg) *	I _{R1}	$@V_R = rated V_R, T_J = 25 \circ C$	0.1	1100	uA
	I _{R2}	$@V_R = rated V_R, T_J = 125 °C$	0.07	24	mA
Junction Capacitance (Per leg)	CT	@V _R = 5V, T _C = 25 °C f _{SIG} = 1MHz	740	900	pF

* Pulse width < 300 μ s, duty cycle < 2%

Thermal-Mechanical Specifications:

Characteristics	Symbol	Condition	Specification	Units	
Junction Temperature	TJ	-	-55 to +175	°C	
Storage Temperature	T _{stg}	-	-55 to +175	°C	
Typical Thermal Resistance Junction to Case (per leg)	R _{θJC}	DC operation	0.5	°C/W	
Typical Thermal Resistance Junction to Case (per package)	R _{θJC}	DC operation	0.25	°C/W	
Typical Thermal Resistance, case to Heat Sink	$R_{ hetacs}$	Mounting surface, smooth and greased	0.21	°C/W	
Mounting Torquo	ТМ		40(min)	– Kg-cm	
Mounting Torque	I IVI	-	58(max) Kg		
Case Style	PRM2 PRM2-SL PRM2-SM				

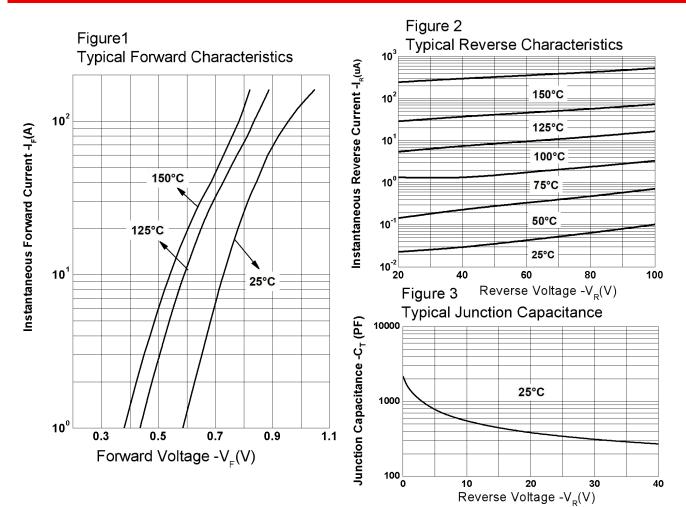
• http://www.smc-diodes.com - sales@ smc-diodes.com •



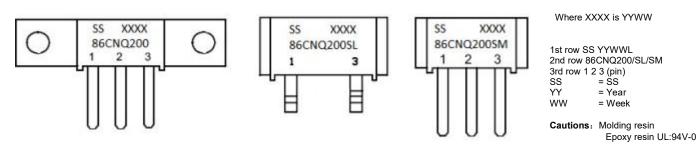
86CNQ200

RoHS 🗭

Ratings and Characteristics Curves



Marking Diagram





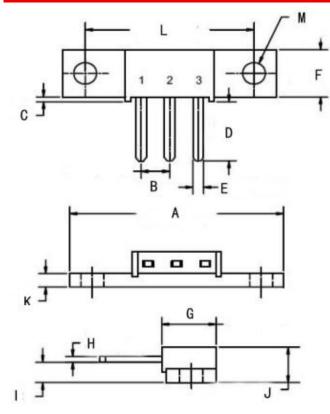
Ordering Information



RoHS 🗭

Device	Package	Approximate Weight(g)	Terminals finish	Base plate finish	Shipping
86CNQ200	PRM2	8.6	Nickel plated	Nickel plated	48pcs / box
86CNQ200S2	PRM2	8.6	Pure Sn dipped (dipped heigh 6-8mm)	Nickel plated	48pcs / box
86CNQ200SL	PRM2-SL	5.3	Pure Sn plated	Pure Sn plated	100pcs / box
86CNQ200SM	PRM2-SM	5.6	Nickel plated	Nickel plated	48pcs / box
86CNQ200SMS2	PRM2-SM	5.6	Pure Sn dipped (dipped heigh 6-8mm)	Nickel plated	48pcs / box

Mechanical Dimensions PRM2 (Inches/Millimeters)



SYMBOL	Millimeters		Inches	
OTWIDOL	Min.	Max.	Min.	Max.
А	37.72	38.23	1.485	1.506
В	5.08		0.200	
С	0.62	1.02	0.024	0.040
D	10.38	12.98	0.408	0.511
E	1.78	2.28	0.070	0.090
F	8.46	9.06	0.333	0.357
G	9.24	9.85	0.363	0.388
Н	0.75	1.15	0.029	0.046
I	3.19	4.19	0.125	0.165
J	6.95	7.55	0.273	0.298
К	2.40	2.60	0.094	0.103
L	29.51	30.40	1.161	1.197
М	3.75	4.33	0.147	0.171

• http://www.smc-diodes.com - sales@ smc-diodes.com •

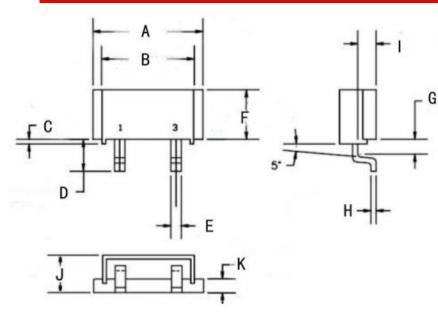


86CNQ200

Technical Data Data Sheet N1133, Rev. B

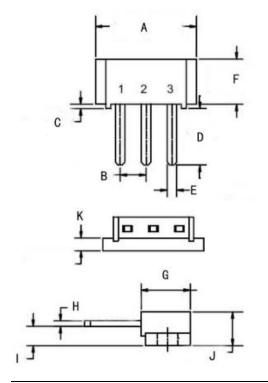


Mechanical Dimensions PRM2-SL (Inches/Millimeters)



SYMBOL	Millimeters		Inches		
OTWIDOL	Min.	Max.	Min.	Max.	
А	19.70	20.30	0.776	0.799	
В	16.51	17.02	0.650	0.670	
С	0.62	1.02	0.024	0.040	
D	4.97	5.97	0.196	0.235	
E	1.78	2.28	0.070	0.090	
F	8.46	9.06	0.333	0.357	
G	2.04	2.54	0.080	0.100	
Н	0.75	1.15	0.029	0.045	
I	3.19	4.19	0.125	0.165	
J	6.95	7.55	0.274	0.297	
К	2.21	2.71	0.087	0.106	

Mechanical Dimensions PRM2-SM (Inches/Millimeters)



SYMBOL	Millimeters		Inches		
OTWIDDE	Min.	Max.	Min.	Max.	
A	19.70	20.30	0.776	0.799	
В	5.08		0.200		
С	0.62	1.02	0.024	0.040	
D	10.38	12.98	0.408	0.511	
E	1.78	2.28	0.070	0.090	
F	8.46	9.06	0.333	0.357	
G	9.24	9.85	0.363	0.388	
Н	0.75	1.15	0.029	0.045	
I	3.19	4.19	0.125	0.165	
J	6.95	7.55	0.273	0.298	
К	2.21	2.71	0.087	0.106	

• China - Germany - Korea - Singapore - United States •

http://www.smc-diodes.com - sales@ smc-diodes.com •



Technical Data Data Sheet N1133, Rev. B





DISCLAIMER:

1- The information given herein, including the specifications and dimensions, is subject to change without prior notice to improve product characteristics. Before ordering, purchasers are advised to contact the SMC Diode Solutions sales department for the latest version of the datasheet(s).

2- In cases where extremely high reliability is required (such as use in nuclear power control, aerospace and aviation, traffic equipment, medical equipment, and safety equipment), safety should be ensured by using semiconductor devices that feature assured safety or by means of users' fail-safe precautions or other arrangement.

3- In no event shall SMC Diode Solutions be liable for any damages that may result from an accident or any other cause during operation of the user's units according to the datasheet(s). SMC Diode Solution assumes no responsibility for any intellectual property claims or any other problems that may result from applications of information, products or circuits described in the datasheets.

4- In no event shall SMC Diode Solutions be liable for any failure in a semiconductor device or any secondary damage resulting from use at a value exceeding the absolute maximum rating.

5- No license is granted by the datasheet(s) under any patents or other rights of any third party or SMC Diode Solutions.

6- The datasheet(s) may not be reproduced or duplicated, in any form, in whole or part, without the expressed written permission of SMC Diode Solutions.

7- The products (technologies) described in the datasheet(s) are not to be provided to any party whose purpose in their application will hinder maintenance of international peace and safety nor are they to be applied to that purpose by their direct purchasers or any third party. When exporting these products (technologies), the necessary procedures are to be taken in accordance with related laws and regulations.

• China - Germany - Korea - Singapore - United States •

http://www.smc-diodes.com - sales@ smc-diodes.com -